

PVRC Newsletter July 2018

Newsletter Editor: John K3TN jpescatore@aol.com Website: <u>http://www.pvrc.org</u> Meeting Info: <u>http://www.pvrc.org/chapters.htm</u> Facebook: https://www.facebook.com/groups/PotomacValleyRadioClub/

President's Letter – Bud W3LL

ello, PVRC - Thanks to Frank's 33rd W3LPL Open House - we all had a fun time of

it. The weather was perfect.

At the PVRC W3LPL meeting I had the pleasure of presenting our Newsletter editor John K3TN with the 2017 President's Distinguished Service Award plaque for outstanding support to the Potomac Valley Radio Club. Well done John!!!

July marks the beginning of a new 5M contest year. So now is a good time to revisit the 2017 5M calendar with emphasis on Club Competition wins - and losses:

- NAQP: We lost to SMC, but a very close 2nd place finish.
- ARRL RTTY RU: We achieved the #1 Club position with enough participants to be in the big league Unlimited category.
- ARRL Jan VHF: A not bad 2nd Place finish in the Medium category.
- CQ 160: This was a big win with a First place USA finish!!!
- CQ WPX RTTY: Another big First place USA win!!!
- ARRL DX: 3rd place behind FRC and YCCC. This is always tough for us.
- Russian DX: ??? Clubs competition: only clubs represented by 5 or more stations will be awarded.
- WPX (CW+SSB): First place!!!
- ARRL June VHF: 2nd place in the big time Unlimited category!!!
- CQ VHF: First place!
- WAE: Not yet published
- ARRL September VHF: 3rd place Medium
- CQWW RTTY: First place! NCCC a very close second!
- CQWW (CW+SSB): Third place (of course!)
- ARRL SS: Won by large margin!
- ARRL 160M: First place (FRC, SMC, YCCC all close behind)
- ARRL 10M: First place

We are truly a world class contest club as attested to by the above results. Nine first place finishes!!!

All of you are winners. None of this could be achieved without your dedication and perseverance in contributing to PVRC. Thanks on behalf of everyone!!!

For those wanting to improve their score contribution with more BIC, join us and our major competitors using the Online Scoreboards. Here's how:

- Go here for instructions on how to use it with N1MM:
- Change the N1MM broadcast entry to http://www.b41h.net/scoredistributor.php
- Go here for instructions on how to use the scoreboard
- You can view scores <u>here</u> and <u>here</u>.

Looking forward is the IARU contest on 14 July. It's the vehicle for WRTC 2018. Among the players and referees are PVRC'rs AA4NC, KE3X, KD4D, N4YDU, N3KS, KU1CW (out-of-area) and NN3W. Cheer everyone on with your participation.

The W3AO Field Day is a big PVRC/CARA joint event. This year I returned to the overnight digital position. If you've never been it's a breathtaking experience.

On 15 September we'll have our choice of Fowl or Pig. Choose either the NCDXA/PVRC Fowlfest or the circle wide NR4M Pig Fest at the goat farm. See the PVRC <u>homepage</u> for more information.

In September we'll have nominations for PVRC elected officials. Officers are constrained to a count of five with winner take all. Trustees are not so constrained. The limit is the size of our membership. We'll grow the number of trustees to where it includes most if not all members holding the PVRC trustee title. At that time we may remove the trustee title as synonymous with membership. Think about it.

Now to the best part of this column:

Sports Pages 6/18

Well, it had been a while since the last 5M contest back in March when WPX CW rolled around. There was a great PVRC turnout for this one, and those who showed up were rewarded with some very good conditions. As WX3B said, 20M was the best it's been "in a long time" and K3ZO said "You'll never hear EU signals stronger than that." 40M was also very productive with even stations with simple antennas doing well during the EU openings.

On the down side, some areas saw a lot of thunderstorm activity and lost some time due to the need to shut down for a while. At NR4M, they lost a good six hours and Steve reported the disconnected coaxes snapping due to static discharge. NG3K (at N3DPB) also lost some time. Congratulations to the team at NR4M for the apparent #1 US M/M score. Multi-two operations in PVRC included NG3K (at N3DPB), reporting a big improvement over last year and the team at K3CCR. M/S HP operations included a less than full time effort at W3LL and a 25-hour father-in-law/son-in-law effort at N4CW. Team VP5M took the top spot in M/S LP with 2799 QSO for 8.4M. In SO (A) AB HP, congrats to N3QE, who made his 5M point goal in the last few minutes of the contest as he scored a top-10 finish (and crushing the US TB/Wires overlay) – with only a single wire antenna! Also, in that category, AA3S put up a good score at 1084/1.7M, and K3WI

and N4ZR did well with only Carolina Windoms, putting up 853/1.4M and 686/1.1M respectively.

N3HEE and AC3U (W3UL op) made good showings in SO (A) AB QRP with N3HEE doing a remote operation from a family vacation in SC. In SOAB HP, KP2M (KT3Y op) in the first post-hurricane operation with one tower from KP2M took the #3 world spot with 3728/13.6M. NY4A (N4AF) and NR3X (N4YDU) had top-10 US finishes in this category, and K3ZO (1751/4.7M) and WJ9B (2052/4M) also had big scores. Congratulations to K4HQK who put in a nice effort in this category using limited wire and vertical antennas from his almost urban location for 500/423K. In SOAB LP, NN3U (N9NB) took the #1 US spot using his newly expanded station capability and the first full time effort in a 48 hour contest in a long time with 1877/3.9M. N8II also had a top 10 US finish in SOAB LP and K4ORD put up a nice score of 667K, not far out of the top ten. In the hard luck category, W4VIC had a good time and scored 410/368K with a broken SteppIR and family commitments. KE3X and KD4D used the contest to do an equipment shakedown for their upcoming appearance in WRTC 2018. W4GDG, K4FTO and WA2VQV get credit for showing up and playing with indoor antennas.

The ARRL June VHF Contest featured some pretty darn good propagation on 6M in PVRC land. On Saturday, the openings were more limited, but there was a good opening to FL and some Caribbean and Central American stations were worked. Sunday? Oh, my – there were openings at one time or another all over the US map, including some nice double hops. This was also the first June VHF contest with FT8 widely available and used. There were a lot of growing pains with that.

Team W3SO, with many PVRC operators, was in shakedown mode after replacing all the station computers and making the switch to N1MM. They also had some trouble with the 222 station. Given all that, it went pretty well, and they appear to have finished third overall in Limited Multiop HP. The six-meter openings from FM00 may not have been quite as good as in further east and south PVRC land, but they still logged 159 grids. WA3EKL (LP) and W3RFC (HP) were two Multiop entrants, posting 123/57 for 7K and 330/136 for 51K, respectively. In SOHP, K3MEC (ND3F) was in the top 10 with 600/212 for 149K. W3IP (who worked 14 new grids on 6M), K3ZO and N3HBX were lined up in places 11, 12 and 13 with close scores of 128K, 119K and 118K. K3AJ was also in that tier with 465/172 for 80K.W3LL with 58K, N3XF with 33Kand N3OC with 16K also had good scores.

In SOLP, W3EKT is in the top 10 with 258/120 for 40K, operating on 9 bands with "small antennas surrounded by wet trees." Ed was followed by N4YDU with 225/102 for 23K, N9NB (W4FS) with 185/108 for 20K, N8II with 175/74 for 13K and WB2ZAB with 151/78 for 11K. N4MM is in second in SO 3B HP with 152/72 for 11K and K5VIP scored nicely in SO 3B LP with 180/97 for 17K. If you have seen the detailed report posted to the reflector, then you also know that 21 PVRC members competed for the "PVRC Pipe" awards by operating on 6M with various classes of makeshift antennas. It is amazing what can be done with an HF antenna or a dipole! There were 21 PVRC stations operating that way and they made just under 1,000 QSO – including some for whom this was their first ever VHF contest.

Finally, several PVRC'ers enjoyed some remarkably good openings (considering the sunspot cycle) to Asia on 20 and 40 during the recent All Asian DX Contest – CW. K3ZO had the top PVRC score with 288 QSO for 43K in SOHP. K7SV went LP and made 77

QSO for 4K. Out of circle PVRC member WJ9B made an outstanding showing in SOSB 40 HP with 486 QSO for 58K. N3AM made 76 QSO for 4K and N4UEZ (@K5EK) made 38 QSO for 1K.

That's it for another month. 73, Bud W3LL

PVRC Officers: President: Vice President: Vice President: Secretary: Treasurer:	W3LL K2YWE	Bud Governale Dan Zeitlin Jay Horman Tim Shoppa Tom Valenti	<u>Trustees</u> : K3MM, N3OC, WX3B, W4ZYT, N4NW, K2AV, K4ZA, W3TB, K3ZO K2PLF, W3LPL, N4MM, N4ZR, W3MSH, N4NQY, W2RU, K3WRY <u>PVRC Charter Members (all SK):</u> W3GRF, W4AAV, W4KFC, N0FFZ, W4LUE, W7YS, VP2VI/W0DX, W3IKN, W4KFT
		Newsletter Editor	r: John K3TN jpescatore@aol.com
		PVRC We	ebsite: <u>http://www.pvrc.org</u>
	I	PVRC Meeting Info	b: http://www.pvrc.org/chapters.htm
PVR	C on Face	book: <u>https://www</u>	.facebook.com/groups/PotomacValleyRadioClub/

Photos from W3LPL Open House – John K3TN



Jim N3JT and George N3GB (soon /4)

Mike W3IP, Jim N3KTV, Brian N3OC, Pat K0OO


Bouncing Your Signal Off the Moon - Jim AB3CV

Here's some information on how to get your feet wet with 6m EME (aka Moonbounce, as in Earth-Moon_earth). Why do I play with EME on 6m? First, it is something new to do with little additional cost. The second is it gives me a way to get additional entities on 6m that I might not ever otherwise achieve. Note that after you're successful with EME everywhere on the earth becomes the same distance away i.e. a 480,000-mile roundtrip. The only limits become geometry (you both need to see the moon with your antennas at the same time) and propagation.

I don't claim to be an expert on 6m EME, but I have a little experience to share. So far, I've made 3 DX contacts on EME all with JA at my moonset. Most of what I know came from W7GJ's excellent <u>website</u>.

The first thing to figure out is whether you can hear well enough. Note that by "hear" I mean that the software can decode the signal. I doubt the signals will ever be audible with a simple setup. Signals bouncing off the moon are very faint, and you can't afford to waste any of that precious signal you receive. I doubt you'll have success with less than a 5 element Yagi.

Here's a picture of my antenna setup. It's a 6M7 a few feet above my DB18e turned by a Alfaspid RAK1 and up 65 feet on an AB621. Note that it is rather buried in the woods, but I've found little impact of vegetation on signals. You can make out the two 7/8" hardlines along the tower. The DB18e is retracted when using the 6M7 on 6m.



Once you have a sufficient antenna there are two primary ways to get a good 6m signal to noise ratio. The first is to have total feedline losses below 1db. There are several online coax calculators which can tell you what to expect with your feedline on 6m. A good one is <u>here</u>. Most of the 250ft of feedline between my shack and my antenna is 7/8" hardline which works for me. Even with this however it requires a very quiet receiver. In my case the Elecraft K3s with its built-in preamp does the job.

The second way is to put a mast-mounted low noise preamp at your antenna feed point to boost the signal to overcome the feedline loss. Keep in mind that the preamp will need to be isolated very well during your transmission to avoid blowing it out since you'll be using at least 500w to be heard. I don't have any experience with this approach but I'm sure other PVRC members who contest at VHF/UHF can help.

Once your receive ability is set you need to figure out when propagation will be good. EME conditions are somewhat predictable. If there is E-skip then you won't be able to get your signal past the E layer, so those times are not good. The other factor is the location of moon with respect to the background radiation from the sky as well as the distance from moon to earth. The easiest way to find the best times is to use a program written by W7GJ called GJTracker which you can find <u>here</u>.

🧕 GJTRACKER V	ersion 2.0.11							_	
Start Date May - 25 - 2018			GJTRACKER Exact Match Found - Record # 349			End [End Date Aug - 25 - 2018		
			ا منظم ا			اممر	Longitude Degrees		
Display	Callsign/Loo	kup Locator	Add Deg	Latitude Min Sec	Dir De			Above	
⊡ Hom		FM19pq	39	41 15	N • 76		30 W		25
🗵 DX S	tn AB3CV	FM19pq	39	41 15	N - 76	42	30 W	- 0	90
	,EME,Jim,,,								
Obje	ot							Operatio	on
Moon	•							Planning	•
Increment	15 Minutes	ESC N -	Rcvr noise emp deg K		Maximum di Degradation		Comp Hours	uter Clock minus UT	c -4
Lines per o	utput page 63	Region 2 🗸	Units km 🔹	Band 50	▪ Text B	Editor C:	\windows\r	notepad.ex	ĸe
	RUN	SET DEFA		ESTART	HEL	P	EX	т	

You'll need to enter your station location and other easy information. For ease of getting some quick info just put in yourself as the DX station as well. One of the parameters you'll need to put into the program is how high you think you can see the moon over your moonrise or moonset horizon. It turns out that the lobes from your 6M antenna may well give you usable signals up to 25 degrees even though your antenna is pointed at the horizon. So, set the Above value to zero and the Below value to 25. You'll want to set the DX station value to 0 and 90 since they'll likely have full elevation ability.

Put in a range of days, perhaps 3 months' worth, by setting the Start and End dates and see when the degradation (DGRD) is lowest by selecting the Planning option. The

degradation is a function of how far the moon is from the earth in its orbit and where it is relative to potential background noise sources in our galaxy. Days when DGRD is around 2db or less is a great place to start.

JUN 16,2018 SATURDAY JD: 2458285.5	39 ° 41' 15 76 ° 42' 30 AB3CV NOTES	"W (PR	EPARED	POSITION BY GJTRA			RANGE: P +2 DA	361,423 KM YS 16.53'SD
DX: . KM	(AB3CV in			AB3CV in	FM19p	q)	APPROX	50 MHZ DB
UTC NOTES	WAZIMUTH	ELEV	DEC	AZIMUTH			SKY °K	DEGRADATION
	= =======							
0015	A 276.2	23.9	18.5	276.2	23.9	0	4400	1.7
0030	A 278.3	21.1	18.5	278.3	21.1	0	4365	1.7
0045	280.4	18.4	18.5	280.4	18.4	0	4348	1.7
0100	282.5	15.6	18.4	282.5	15.6	0	4313	1.6
0115	284.6	12.9	18.4	284.6	12.9	0	4279	1.6
0130	286.8	10.2	18.4	286.8	10.2	0	4261	1.6
0145	288.9	7.6	18.4	288.9	7.6	0	4226	1.6
0200	291.1	5.0	18.3	291.1	5.0	0	4192	1.5
0215	293.3	2.4	18.3	293.3	2.4	0	4157	1.5
1300	67.4	1.8	18.4	67.4	1.8	0	3583	0.9
1315	69.6	4.4	18.4	69.6	4.4	0	3565	0.9
1330	71.8	7.0	18.4	71.8	7.0	0	3565	0.9
1345	74.0	9.6	18.4	74.0	9.6	0	3548	0.9

The above is a snip of the full planning output which shows Saturday Jun 16 to be excellent. You can also see that the moon is only above the horizon and below the set 25 degree limit for about 2 hours.

Next, you'll need some computer software to decode the EME signals which use JT65A encoding. Many of you are probably already playing with FT8, and JT65A is another mode in the same WSJT-x package. It is quite different in operation however, so you really need to read the manual section for JT65 and do the practice examples.

It's beyond the scope of this article to do a WSJT primer so read the manual and practice. If you have questions you can always call me. We can use TeamViewer to make it easier to work on the software together.

A word of caution: WSJT-x doesn't yet have all the features for EME that its predecessor, WSJT-10, had. I personally find WSJT-10 to be much more moon friendly. If you find that WSJT-x doesn't produce results for you go ahead and load WSJT-10 to use. The two programs don't share anything so nothing in your WSJT-x setup will be affected. Of course, don't try to run them both at the same time. Both WSJT-x and WSJT-10 can be found <u>here</u>. WSJT-10 has its own user guide and examples so do those if you're planning to use it.

Also note that as the moon rises or sets it changes location in azimuth. So, you'll need to rotate your antenna periodically to track that movement. Accuracy isn't terribly important since your beam width is pretty wide compared to what's needed. If you're lazy like me <u>PSTRotator</u> will control your rotator to track the moon for you.

Once you've played with the software to gain some confidence, you'll need to find others to work. The best way to find that out is to go to the <u>ON4KST site</u> on days when good conditions are expected and sign into the EME chat page. When conditions are good for 6M EME you'll find hams working each other off the moon which will give you a chance to listen in. I've found everyone there eager to help new EME stations.

Make yourself known at ON4KST and see if someone is willing to send some signals to the moon when it is above your horizon between 5 and 25 degrees. The frequencies that folks are working are announced there and most contacts are made by schedule rather than CQ since the signals are so faint. The frequencies in use are usually 50.200 plus or minus a few Khz.

The big guns can elevate their antennas to follow the moon above their horizon and often have and array of four 7 element Yagis fed by a KW or more. This will allow them to illuminate the moon to compensate for your own lack of ability to elevate. Their huge antenna gain advantage will help to overcome your station limitations.

Note that local noise can play a big part in your ability to hear. I've worked 3 big guns from JA yet I can't hear any EU big guns at my moonrise due to much higher local noise to my east. However, all the big guns found my signals to be easy copy. So, if you can't hear EU at your moonrise give some JA signals at moonset a try. Note that there are many more big guns to our east than in AS. My first JA contact was with 500w and a M2inc 6M5 so I know it can be done at least when your partner station is a big gun.

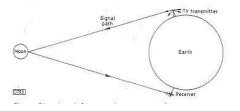
If you find that you can decode signals you've done the hard part! The transmit part is easy by comparison. You just need to be able to transmit at 500w or greater continuously for 48 seconds then listen for 72 seconds for your partner before sending again. Just as in FT8 the software does all the timing. Also just like FT8 it is important to have your clock set properly on the PC. Unlike FT8 however you need to be actively involved in discerning the decoded signals validity by checking the quality and the delay time (DT) of the signal. A signal delayed by about 2.5 seconds indicates an EME round trip!

By the way, if you decode a signal with a very short delay like 0.2 seconds you're likely just getting a terrestrial path. This is not uncommon when working non-DX big guns.

6M EME using JT65 can take quite a while to complete a QSO if you're not both big guns. I find that 2 QSOs a night is about all I've been able to do before the moon moves beyond my elevation limits or the horizon.

I highly recommend visiting W7GJ and see all the information available there.

If any would like some help with 6m EME drop me an email and I'll be happy to do so.



WPX CW 2018 @W3LL



Jack W3KX and Bob ND3D during a shift change.



Jack W3KX running 'em at W3LL.

Cushcraft 40M Yagi Antenna Repair at N3JT – Jim N3JT

Antenna problems so often begin as intermittent anomalies that can be explained by other possibilities. You hope they'll just go away, especially when you're operating remotely from 1,000 miles away! Maybe it's only ice, or maybe moisture somewhere. Sometimes it is, after all.



In late winter I experienced high SWR when using my 40m beam, a Cushcraft 40-2CD that has been up for some 17 years at the current location in McLean, Virginia – and was up for a few years in Arlington, Virginia before that. I had installed the W6QHS modifications to stiffen the elements and used rivets at all element-to-element junctions, in addition to the stainless hose clamps supplied by Cushcraft.

The intermittent SWR would seem to go away if I went to another band for a while, suggesting the possibility of a Top Ten band switching relay problem at the tower. But the intermittency became more common so by the time we returned to Virginia from Florida it was occurring nearly every time I operated. On several occasions during CWT sessions the high SWR prevented me from responding with my report. Then the intermittency transmogrified into a permanent failure.

In the meantime, we had new carpeting installed in the shack to repair damage from a frozen heating pipe in January. (Hint: It's no fun to be called by a neighbor at 7 a.m. advising of an inch of ice on his driveway and water flowing from our house wall, all 1,000 miles away from where we were in Florida for the winter!) I had to completely disassemble the station, which itself took 2 days. (Yes, I finally found my favorite pliers.) And then I had to reassemble it, though at least I had labeled every single cable, which in the end paid off given there were many times when I was not sure what cable went where. Remember, the station is set up for remote operation using Remote Rig boxes so the interconnections are complex. In the end, all who have seen the station agree it is neater now than it has been in many years, with cables now mostly hidden rather than running across the front of the operating desk. All this is relevant to the SWR problem, as you'll soon see.

My 70-foot SSV (self-supporting) tower has a Skyhawk tribander at the bottom of the mast, a Cushcraft WARC beam above that and at the very top the 2-element 40 m beam. The 40m beam now resonated (using MFJ-259B) at 7.9 MHz, suggesting an open connection – perhaps at one of the coils. I also noticed that the driven element of the WARC beam was swinging laterally in high winds, so there was lots of work to be done. There was a time when I climbed towers, and I still might to put up a wire or the like, but I would never attempt this kind of job, one that required removing beams, rotator, etc. A good friend of mine, AA4JJ, had just used AA1K (Jon) to assist with installation of an antenna. Based on his availability I asked Jon to see what he could do.



It took the better part of a day to get the 40m beam to the ground for inspection. I served as ground crew, which at times was serious work hauling antennas up and down with ropes. The other two antennas had to be lowered to the top of the tower and lashed sideways to make room for the 40m beam to be lowered. And then there are the nearby trees, the house roof, etc. But Jon (with some rope help from me) managed it skillfully.



On the ground, we saw immediately what was wrong with the 40 m beam. It was what we had expected! At the end of one of the driven-element coils a stainless sheet metal screw that held the coil wire in place had loosened enough to cause a high-resistance joint. It was in plastic shrink wrap but apparently over time came loose. With high power there was arcing and scorching, quite evident once the antenna was on the ground. See the photo.

Based on an article by W1WEF, I had prepared for this possible connection failure by ordering a box of 8-32 1-1/4" stainless bolts and Nylock washers. To be safe, I also ordered two replacement 40 m coils from Cushcraft (which I later returned). We drilled holes for the bolts at each of the 8 coil connection points and installed the bolts. We covered the connection points with rubber tape and then with regular electrical tape. We also ran a new coaxial cable feedline, including a new RF choke and feed pigtails. Interestingly, one of the old pigtails was nearly broken in two pieces. Both pigtails had been soldered end to end, and the effects of weather and motion had flexed the solid twisted braid conductor too many times. For this repair we used coaxial cable braid for the lengths of pigtail needed for both center and outer conductors, but we did not solder them, to allow for flexing. We wrapped them with rubber and electrical tape.

The WARC beam was repaired by tightening loose hardware, all the antennas were restored to their positions on the tower and the new feedline was attached to the relay box near the base of the tower. But I still had high SWR on 40 m in the shack!

The analyzer showed a great SWR curve for the antenna but it was apparent the 40 m relay at the tower was not being activated. What could be wrong? Recall the carpet repair and disassembly of the station? Be sure that any loose, poorly soldered or otherwise sloppy wiring will express its presence by failing when reinstalled. With troubleshooting advice from N3RD (Dave), I found a bad wire connection on the J2 plug of the Top Ten decoder in the shack. Once that was fixed the 40 m antenna was like new in performance.

I have talked to a number of other Cushcraft 40 m beam owners (new model and old because the coils are the same in both) who have experienced similar failures. Were I to consider installing such an antenna anew I'd definitely install the stainless bolts at the coils to prevent ultimate failure of the sheet metal screws. It's a fantastic antenna but it's neither fun nor inexpensive to repair a bad coil connection on the top antenna on a tower!

Membership News – Tim N3QE

PVRC did not add any new members in the latest reporting period.

Chapter leaders please remember to complete the <u>Meeting Attendance Report</u>. Members can check and update their roster details via the <u>Roster Lookup</u>.

Editor's Last Word – John K3TN

The Newsletter will take its usual summer QRX and there will be no August issue. I will miss the IARU/WRTC contest this year – my XYL and I will be bicycling in the OHØ Aland Islands, and stopping by to visit with Jukka OH6LI.

Thanks to Jim AB3CV, Bob ND3D and Jim N3JT for submitting great content. As usual, send whatever you have to <u>ipescatore at aol dot com</u> – pictures, IARU war stories, plans for improvement, whatever you got.

Upcoming Contests and Log Due Dates

Contests This Month

- July 1 RAC Canada Day
- July 1 DL DX RTTY
- July 8 IARU HF
- July 15 NAQP RTTY
- July 15 CQ WW VHF

Logs Due This Month

- July 3 SEANET
- July 18 All Asian CW
- July 24 Field Day

See WA7BNM's Contest Calendar for more detail and the latest information.

From the PVRC Treasurer - Tom K3AJ

PVRC has chosen not to implement an annual Dues requirement. We depend on the generosity of all of our club members to finance our annual budget. In addition, active PVRC members are expected to participate and submit logs for at least two PVRC Club Competition contests per year.

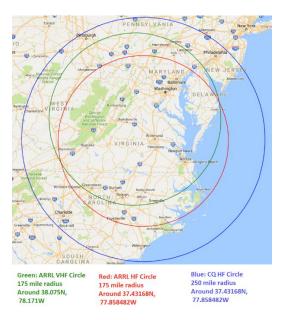
When contemplating your donation to PVRC, each member should consider the benefit you are receiving from PVRC and its many opportunities for your personal growth in our wonderful hobby, then donate accordingly.

Direct donations to PVRC via Credit Card or PayPal may be made by clicking this "Donate" button and clicking the next Donate button that appears on your screen:



Eyeball QSO Directions

The latest info on local club meetings and get togethers will always be sent out on the <u>PVRC reflector</u> and posted on the PVRC <u>web site</u>.





Now a Word From Our Sponsors

PVRC doesn't ask for dues, but the Club does have expenses. You can also support the Club by buying from the firms listed who advertise in the newsletter!



Your source for DX News!

Get a free two week trial of The Daily DX and The Weekly DX by sending a request to **bernie@dailydx.com**.

The Daily DX 3025 Hobbs Road Glenwood, Maryland 21738 Phone: 410-489-651







Showroom Staffing Hours:9 am to 5 pm ET, Monday-Saturday

Ordering (via phone): 8:30 am to midnight ET, Monday-Friday 8:30 am to 5 pm ET, Weekends

Phone or e-mail Tech Support: 330-572-3200 8:30 am to 7 pm ET, Monday-Friday 9:00 am to 5 pm ET, Saturday All Times Eastern I Country Code: +1 DXEngineering@DXEngineering.com

800-777-0703 | DXEngineering.com

Get Ready for Fall Contesting Season Fast and for Less!



Towers and Mounting Equipment

DX Engineering carries an impressive lineup of time-tested towers from Rohn, American Tower, TBX Tower, and now Universal Towers. Choose from popular sizes of free-standing, bracketed and guyed systems, plus every component and accessory you need for a custom setup that meets your precise requirements. Also available is Hummelmasten's ingenious crank-up 29.5 foot MiniXL Tower, exclusively available in North America through DX Engineering. Call for expert tech advice, and to learn how DX Engineering's hassle-free shipping process will ensure your tower arrives with no headaches or hidden costs.



DX Engineering Tower Parts

Whatever you need to build the perfect tower, you'll find it at DX Engineering. Available parts include short and hinged tower bases; wall mounts; easy-to-install, multi-piece Tower Accessory Shelves for rotor and thrust bearing mounting; Advanced Design Thrust Bearings for 2" and now 3" O.D. masts; Genius Clamps for creating a tower stand-off to mount an extra antenna; the Mastlock Mast Anti-Rotation Assembly to prevent mast slippage when removing a rotor; Bearing Bypass Ground Kits; Heavy-Duty 4130 Chromoly Steel Masts; a complete selection of stainless steel hardware; and much more.





Your Source for Yagis

No matter what your budget or goals for the coming season, you're sure to find the right HF and VHF/UHF Yagi antennas at DX Engineering from our huge selection, featuring a wide range of band coverages and configurations. Give your station a serious DXing and Contesting edge with world-famous Yagis from OptiBeam, M2, EAntenna, Cushcraft, Hy-Gain and DX Engineering's own HEXX beams, 20/15/10 meter Skyhawk and 17/12 meter Skylark. Need advice on making the best choice to optimize station performance? Our team is here to help!





Guy Lines and Accessories

Phillystran makes high performance guy lines made from Aramid fiber with a strength-to-weight ratio five times greater than steel. Plus, these guy lines are electrically "transparent," so you won't have the EMI, RFI and negative signal issues associated with steel cable. Phillystran also makes Big Grip Dead Ends to terminate its guy lines. DX Engineering offers steel Phillystran Tail Kits that protect non-metallic guy lines from damage.



Free Standard Shipping for Orders Over \$99." If your order, before tax, is over 99 bucks, then you won't spend a dime on shipping. (Additional special handling fees may be incurred for Hazardous Materials, Truck Freight, International Orders, Next Day Air, Oversize Shipments, etc.).

Email Support 24/7/365 at DXEngineering@DXEngineering.com Stay connected: 👩 🖪 🎔 🕟 YouTube



HAM RADIO OUTLET

*FREE 1 OR 2 DAY DELIVERY TO MOST OF US!



IC-9100 | *The All-Round Transceiver*

 HF/50MHz 144/43vvv0 (440) MHz and 1200MHz^{*1} coverage
 100W on HF/50/144MHz, 75W on 430 (440) MHz, 10W on 1200MHz^{*1} • Double superheterodyne with image rejection mixer



IC-7851 | HF/50MHz Transceiver

1.2kHz "Optimum" roofing filter
 New local oscillator design
 Improved phase noise
 Improved spectrum scope
 Dual scope
 function
 Enhanced mouse operation for spectrum scope



IC-7700 | HF/50MHz Transceiver

The Contester's Rig • HF + 6m operation • +40dBm ultra high intercept point • IF DSP, user defined filters • 200W output power full duty cycle • Digital voice recorder



IC-7610 | HF/50 MHz All Mode Transceiver

• Large 7-inch color display with high resolution real-time spectrum scope and waterfall • Independent direct sampling receivers capable of receiving two bands/two modes simultaneously



IC-7300 | HF/50MHz Transceiver

(877) 892-1748

• RF Direct Sampling System • New "IP+" Function • Class Leading RMDR and Phase Noise Characteristics • 15 Discrete Band-Pass Filters • Built-In Automatic Antenna Tuner

(877) 520-9623

(800) 444-9476



IC-7200 | HF Transceiver

IC-7100 | All Mode Transceiver

Interface • Built-in RTTY Functions

IC-718 | HF Transceiver

160-10M
 100W
 Simple & tough with IF DSP
 AGC Loop
Management
 Digital IF Filter
 Digital Twin PBT
 Digital Noise
Reduction
 Digital Noise Blanker
 USB Port for PC Control

• HF/50/144/430/440 MHz Multi-band, Multi-mode, IF DSP •

D-STAR DV Mode (Digital Voice + Data) • Intuitive Touch Screen



IC-PW1 | HF/50 MHz Amplifier

• Wide freq. coverage - 1 kW from 1.8 MHz to 50 MHz (amateur bands only) • Wide ALC adjustable range • Full duty cycle • Auto antenna tuner built-in • Auto AC input voltage selector is employed



ID-5100A Deluxe VHF/UHF Dual Band Digital Transceiver

Analog FM/D-Star DV Mode
 SD Card Slot for Voice & Data
 Storage
 50W Output on VHF/UHF Bands
 Integrated GPS Re ceiver
 AM Airband Dualwatch



ID-4100A | VHF/UHF Dual Band Digital Xcvr

 Compact, Detachable Controller for Flexible Installation • DV/FM Near Repeater Search Function • Apps for iOS[™] and Android[™] devices • Wireless Operation with VS-3 & UT-137 Bluetooth® Headset & Module • MicroSD Card Slot



IC-V80 | HD 2 Meter FM Transceiver

• Tough construction • 750mW loud audio • Powerful 5.5W of output power • IP54 and MIL-STD-810 rugged construction • Built-in CTCSS/ DTCS • WX channel & weather alert function

ID-51A PLUS2

(800) 444-0047

VHF/UHF D-STAR Portable

RS-MS1A, free download Android[™] application
 New modes for extended D-STAR coverage •
 Terminal Mode & Access Point Mode allow D-STAR
 operation through Internet • DV & FM repeater search
 function • Dplus reflector link commands





ONLINE STORE WWW.HAMRADIO.COM

*On most orders over \$100 in the continental US. (Rural locations excluded.) **Except 60M Band. ***Frequency coverage may vary. Refer to owner's manual for exact specs. *1 Optional UX-9100 required. QST FEB 2018. The lcom logo is a registered trademark of lcom Inc. Toll-free including Hawaii, Alaska and Canada. Call will be routed to the nearest store. All HR0 800-lines can assist you. If the first line you call is busy, you may call another. A2, CA, CO, GA, TX, VA, WI residents add sales tax. Prices, specifications and descriptions subject to change without notice.

(800) 644-4476

(800) 444-7927



• 160-10M** • 100W • 12V operation • Simple to use • CW Keyer

IC-2300H | VHF FM Transceiver

• 65W RF Output Power • 4.5W Audio Output • MIL-STD 810 G Specifications • 207 alphanumeric Memory Channels • Built-in CTCSS/DTCS Encode/Decode • DMS



IC-2730A | VHF/UHF Dual Band Transceiver

VHF/VHF, UHF/UHF simultaneous receive • 50 watts of output on VHF and UHF • Optional VS-3 Bluetooth® headset • Easy-to-See large white backlight LCD • Controller attachment to the main Unit

HAM RADIO OUTLET WWW.HAMRADIO.COM

*FREE 1 OR 2 DAY DELIVERY TO MOST OF US!



FTDX5000MP Limited | 200W HF + 6M Xcvr

• Internal Power Supply • Two Totally Independent Receivers Super Sharp "Roofing" Filters • High Performance Yaesu Custom- designed 32-bit Floating Point DSP • True Analog Meter Precision



FTDX3000 | 100W HF + 6M Transceiver

• 100 Watt HF/6 Meters • Large and wide color LCD display • High Speed Spectrum Scope built-in • 32 bit high speed DSP /Down Conversion 1st IF



FT-991A | HF/VHF/UHF All ModeTransceiver

Real-time Spectrum Scope with Automatic Scope Control • Multi-color waterfall display • State of the art 32-bit Digital Signal Processing System • 3kHz Roofing Filter for enhanced performance • 3.5 Inch Full Color TFT USB Capable • Internal Automatic Antenna Tuner • High Accuracy TCXO



FTDX1200 | 100W HF + 6M Transceiver

• Triple Conversion Receiver With 32-bit Floating Point DSP • 40 MHz 1st IF with selectable 3 kHz, 6kHz & 15 kHz Roofing Filters • Optional FFT-1 Supports AF-FFT Scope, RTTY/PSK31 Encode/Decode, CW Decode/Auto Zero-In • Full Color 4.3" TFT Display

OAKLAND, CA

(877) 892-1745

SAN DIEGO, CA

(877) 520-9623



FT-891 | HF+50 MHz All Mode Mobile Transceiver

Rugged Construction in an Ultra Compact Body • Stable 100 Watt Output with Efficient Dual Internal Fans • 32-Bit IF DSP Provides Effective and Optimized QRM Rejection • Large Dot Matrix LCD Display with Quick Spectrum Scope • USB Port Allows Connection to a PC with a Single Cable • CAT Control, PTT/RTTY Control



FT-857D | Ultra Compact HF/VHF/UHF

• 100w HF/6M, 50W 2M, 20W UHF • DSP included • 32 color display • 200 mems • Detachable front panel (YSK-857 required)



FT-2980R | Heavy-Duty 80W 2M FM Transceiver

• Massive heatsink guarantees 80 watts of solid RF power • Loud 3 watts of audio output for noisy environments • Large 6 digit backlit LCD display for excellent visibility • 200 memory channels for serious users



FTM-100DR | C4FM FDMA/FM 144/430 MHz Xcvr

• Power Packed System Fusion Transceiver • High Audio Output Power • Rugged Powerful Transmitter • Integrated 66ch High Sensitivity GPS • 1200/9600 APRS Data Communications



FTM-400XD | 2M/440 Mobile

· Color display-green, blue, orange, purple, gray · GPS/APRS Packet 1200/9600 bd ready
 Spectrum scope
 Bluetooth MicroSD slot • 500 memory per band

FT-70DR C4FM/FM 144/430MHz Xcvr



 System Fusion Compatible • Large Front Speaker delivers 700 mW of Loud Audio Output Automatic Mode Select detects C4FM or Fm Analog and Switches Accordingly • Huge 1,105 Channel Memory Capacity • External DC Jack for DC Supply and Battery Charging

FT-2DR C4FM/FM 144/430 MHz Xcvr

 Analog/C4FM Dual Monitor (V+V/U+U/V+U) System Fusion compatible • 1200/9600 APRS Data Communications • Integrated 66ch High Sensitivity GPS • Wide Band Receiver • Snapshot Picture Taking Capability With Optional MH-85A11U





FT-65R | 144 MHz Transceiver

Compact Commercial Grade Rugged Design • Large Front Speaker Delivers 1W of Powerful Clear Audio • 5 Watts of Reliable RF Power Within a compact Body • 3.5-Hour Rapid Charger Included . Large White LED Flashlight, Alarm and Quick Home Channel Access

FT-60R | 2M/440 5W HT

• Wide receiver coverage • AM air band receive • 1000 memory channels w/alpha labels • Huge LCD display • Rugged die-cast, water resistant case . NOAA severe weather alert with alert scan





ANAHEIM, CA

(800) 854-6046

BURBANK, CA

(877) 892-1748

• RETAIL LOCATIONS - Store hours 10:00AM - 5:30PM -	- Closed Sunday
PHONE – Toll-free phone hours 9:30AM - 5:30PM	• FAX – All sto

• ONLINE – WWW.HAMRADIO.COM

(800) 765-4267

DENVER, CO

(800) 444-9476

store locations MAIL – All store locations



PORTLAND, OR PHOENIX, AZ MILWAUKEE, WI WOODBRIDGE, VA PLANO, TX (800) 559-7388 (800) 558-0411 (800) 444-4799 (877) 455-8750 ATLANTA, GA NEW CASTLE, DE SALEM, NH (800) 644-4476 (800) 444-7927 (800) 444-0047

ONLINE STORE WWW.HAMRADIO.COM

*On most orders over \$100 in the continental US. (Rural locations excluded.) Contact HRO for promotion details. Toil-free including Hawaii, Alaska and Canada. Call will be routed to the nearest store. All HRO 800-lines can assist you. If the first line you call is busy, you may call another. AZ, CA, CO, GA, TX, VA, WI residents add sales tax. Prices, specifications and descriptions subject to change without notice

HAM RADIO OUTLET WWW.HAMRADIO.COM

*FREE 1 OR 2 DAY DELIVERY TO MOST OF US!



TS-990S | 200W HF + 6M Transceiver

• World's first dual TFT display • 200W output on all bands • ±0.1ppm TCXO ensures both high stability and reduced power consumption • Triple 32-bit DSP's dedicated to main/ sub receivers and band scope . Main receiver employs full down conversion, new mixer & narrow band roofing filters • Third order intercept point (IP3) +40dBm for highest level of RX performance (main receiver)

Call For Special Price!



TM-D710G | 2M/440 Dualband

• V+V/V+U/U+U operation • Built-in GPS • Built-in TNC for APRS & DX-Cluster operation • 50W 2M & UHF • 1,000 memories • Dual receive • Green or amber backlight colors • Latest APRS firmware w/new features • Sky Command II remote functions

Call For Special Price!



TS-480SAT/HX | HF + 6M Transceiver

• 480HX 200W HF & 100W 6M (no tuner) • 480SAT 100W HF & 6M w/AT • Remotable w/front panel/speaker • DSP built-in

Call Now For Low Price!





TS-590SG | HF/50MHz Transceiver

• Equipped with 500 Hz/2.7 kHz roofing filter as standard • ALC derived from TS-990S eliminating spike issues • Antenna output function (shared with DRV connector) • CW - morse code decoder function • Improved 1st mixer • New PFB key with multi-function knob • New split function enabling quick setting • LED backlight with selectable color tone



TM-V71A | 2M/440 DualBand

• High RF output (50W) • Multiple Scan • Dual receive on same band (VxV, UxU) • Echolink® memory (auto dialer) • Echolink® Sysop mode for node terminal ops • Invertible front panel • Choice of green/amber for LCD panel • 104 code digital code squelch • "Five in One" programmable memory • 1000 multifunction memory

Call Now For Your Low Price!



TS-2000/2000X | HF/VHF/UHF Transceiver

• 100W HF, 6M, 2M • 50W 70CM • TS-2000X 10W 1.2GHz Built-in TNC, DX packet cluster
 IF Stage DSP
 Backlit front key panel

Call For Special Price!

ANAH (800) 8 BURB (877) 8



TM-281A | 2 Mtr Mobile • 65 Watt • 200 Memories • CTCSS/DCS • Mil-Std specs • Hi-guality audio

Call For Special Low Price!

• RETAIL LOCATIONS - Store hours 10:00AM - 5:30PM - Closed Sunday

• PHONE – Toll-free phone hours 9:30AM - 5:30PM

• ONLINE – WWW.HAMRADIO.COM

TH-D72A 2M/440 HT w/extended RX

• 5W TX, RX 118-524 MHz, VxU, VxV, UxU · APRS w/built-in 1200/9600 TNC · Built-in GPS. Built-in USB. digipeater • Echolink® compatible, • Mil-Spec STD810

Call For Special Low Price!

TH-D74A M/220/440 HT w/D-STAR!

• D-STAR compatible • APRS ready w/built in GPS • Color weather station information • Built-in KISS mode TNC • High-performance DSP voice processing . Standard compatibility for Bluetooth

Call For Low Price!



TH-K20A | 2M Handheld

 2M 5.5W
 VOX
 CTCSS/DCS/1750 Burst built-in . Weather alert

Call For Special Low Price!



• FAX – All store locations

MAIL – All store locations

KENWOOD

HEIM, CA	OAKLAND, CA	PORTLAND, OR	PHOENIX, AZ	MILWAUKEE, WI	WOODBRIDGE, VA	PLANO, TX
854-6046	(877) 892-1745	(800) 765-4267	(800) 559-7388	(800) 558-0411	(800) 444-4799	(877) 455-8750
BANK, CA	SAN DIEGO, CA	DENVER, CO	ATLANTA, GA	NEW CASTLE, DE	SALEM, NH	ONLINE STORE
892-1748	(877) 520-9623	(800) 444-9476	(800) 444-7927	(800) 644-4476	(800) 444-0047	WWW.HAMRADIO.COM

*On most orders over \$100 in the continental LIS. (Bural locations excluded.) Contact HRO for promotion details. Toll-free including Havaii, Alaska and Canada. Call will be routed to the nearest store. All HRO 800-lines can assist you. If the first line you call is busy, you may call another. AZ, CA, CO, GA, TX, VA, WI residents add sales tax. Prices, specifications and descriptions subject to change without notice.

HAM RADIO OUTLET WWW.HAMRADIO.COM

*FREE 1 OR 2 DAY DELIVERY TO MOST OF US!



ACOM-1000

• HF and 6 Meter 1KW Amplifier • Match 3:1 SWR with No. Tuner • User Friendly QSK Operation • LCD Message Display Single 4CX800a Tube • Vacuum Antenna Relays

Call For Additional ACOM Products!





The SDRplay RSP FAMILY

THE WORLD'S FAVORITE SDR RECEIVERS

- Continuous SDR receiver coverage from 1 kHz to 2 GHz
- Now includes the new improved RSP1A entry-level SDR
- 14-bit ADC Technology (not an 8-bit dongle!)
- Only needs a PC and an antenna
- Visualize all the signals in multiple bands simultaneously
- See up to 10 MHz spectrum in one go Use as a stand-alone Receiver or high-resolution Panadapter
- Built-in High performance Front-end Filters
- SDRuno Windows SDR software provided free-of-charge
- Also works with other platforms and popular SDR software
- Raspberry Pi3 supported with SD Card Image
- Superb review of RSP2pro in October 2017 QST magazine
- Backed by the biggest and best SDR support community
- Excellent value starting at \$99.95

REMOTE RIG



RRC-1258 MkII-S-Set

This set of interfaces allows remote control of your Amateur Radio Station via Internet in a user-friendly and cost effective way! RemoteRig gives you control of the radio coupled with crystal clear TX & RX audio and sending CW with your own Paddle!

New! Now Stereo Version for Dual Receiver radios.

tion • Can add raising and motor drive accessory •

Towers rated to EIA specifications • Other models

MA-40

MA-550

lined look

TX-455

available at great prices!

Works with all Computer-controllable radios from: Alinco - Elecraft - ICOM - Kenwood - Yaesu

For radios with detachable front nanels no PC is required for: TS-480HX/SAT; TS-2000 (RC-2000 reg'd); IC-703/Plus; IC-706 series; DX-SR8T; IC-2820H: IC-R2500

Just simply insert your control box in place of your front panel interconnect cable, place the body of the radio on the remote end and you are on the air as if you are there! Extra Controller and Remote interface units sold individually for multiple sites/users.

Now includes 12V power supply, \$12.95 value!

Available exclusively from all HRO locations!

• RETAIL LOCATIONS - Store hours 10:00AM - 5:30PM - Closed Sunday PHONE – Toll-free phone hours 9:30AM - 5:30PM • FAX – All store locations MAIL – All store locations

HRO is family owned and operated by active hams!

ГХ 8750 STORE MRADIO.COM

	Carlos Ca					
ANAHEIM, CA	OAKLAND, CA	PORTLAND, OR	PHOENIX, AZ	MILWAUKEE, WI	WOODBRIDGE, VA	PLANO, T
(800) 854-6046	(877) 892-1745	(800) 765-4267	(800) 559-7388	(800) 558-0411	(800) 444-4799	(877) 455-8
BURBANK, CA	SAN DIEGO, CA	DENVER, CO	ATLANTA, GA	NEW CASTLE, DE	SALEM, NH	ONLINE S
(877) 892-1748	(877) 520-9623	(800) 444-9476	(800) 444-7927	(800) 644-4476	(800) 444-0047	WWW.HAN

• ONLINE - WWW.HAMRADIO.COM

*On most orders over \$100 in the continental US. (Bural locations excluded) Contact HRO for promotion details. Toll-free including Havaii, Alaska and Canada. Call will be routed to the nearest store. All HRO 800-lines can assist you. If the first line you call is busy, you may call another, AZ, CA, CO, GA, TX, VA, WI residents add sales tax, Prices, specifications and descriptions subject to change without notice

XIXININI KIXIXINIXIXINININI MATANI TOWER • 40' Tubular Tower **Call For Latest Pricing!** • 55' Tubular Tower • Handles 10 sq. ft. at 50 mph • Pleases neighbors with tubular stream-**Call For Latest Pricing!** All US Towers shipped by truck; freight charges additional. • 55' freestanding crank-up • Handles 18 sq. ft. @ 50 mph • No guying required • Extra-strength construc-